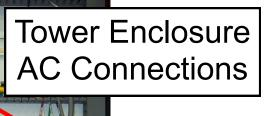


## Electrical Connections on MDrive RazorGages






Incoming 110 VAC Incoming Neutral 110 VAC after fuse & green power button.




## IMPORTANT Use caution inside the enclosure while power is on. Live wires are present.

These photos
DO NOT APPLY TO
RazorOptimals
And
Auto Pusher Systems.



## Tablet Enclosure





## MDrive Power Cable

Un-screw the power cable from the motor that drives the positioner (MDrive) and use a meter to test for 110 VAC as shown below.

